



PEPID CONNECT ONLINE TUTORIAL

pepid.com | 1.888.321.7828

This tutorial will familiarize you with PEPID Connect available on any modern web browser.

Getting Started: Login

As a reminder, in order to access the PEPID application, you will need to log into your PEPID account using the email address and password you provided upon signing up. If you've forgotten your password, please click "Forgot Password" on the login screen. If further assistance is needed, please contact PEPID Support at support@pepid.com or 888.321.7828 x 206

Login here: www.pepidconnect.com

Visible once logged in, the suites dashboard consists of icons representing all purchased and available PEPID suites. You can always return to this page to access different suites by clicking the PEPID logo. Select a suite to continue.

Navigating Suite Content

The suite home page consists of a search bar, navigation bar, favorites, and table of contents.



The Search Bar

The search bar is the most effective way to get around PEPID.

Try searching by either:

- · Entering a few letters of the term
- Entering keyword(s)

As you begin to type, your results will automatically populate beneath the search bar. Simply type until you see your desired result, and then click to select.

Medical & Drug Content Cards

Medical & drug content cards generally are arranged by background, pathophysiology, diagnosis, treatment, disposition, prevention, patient education and/or nursing considerations as relevant to the card and suite.

Bold blue text indicates a link to more information, such as:

- Topics
- Labs

OUICKLINKS

- Illustrations
- Calculators
- Evidence-based inquiries
- Embedded dictionary definitions



RELATED TOPICS

Links to broader topics related to the current page.

MEDICAL & DOSING CALCULATORS

Links can be clicked to open the specific calculator in the left viewing pane.

You can click on any link that says "Image" to open the image in the center of your screen. You can also click and drag the image around.



Tools

Select the dark blue buttons below the search bar to navigate to a specific tool.

Try switching between a few of the available tools:

- Favorites / Notes
- Content (Table of Contents)
- Drug Interactions (Drug Interactions Checker)
- Drug-Allergy Checker
- Medical Calculators (Medical & Dosing Calculators)
- DDx (Differential Diagnosis Generator)
- Lab Manual
- Pill Identification
- News & Alerts
- More Tools: ICD-10 Lookup, Adverse Drug Reaction Lookup, Indications Checker, IV Compatibility Tool, and Medical Dictionary

Favorites & Notes

Favorites are used to bookmark your most visited topics or any topic you would like to quickly access, while Notes allow you to annotate entries with your own information.

To Favorite an entry:

Click the white star \uparrow to the top right of the page. The star will display as yellow \uparrow when you are on a favorited topic. You can click this star again to unfavorite an entry. To access your favorites later, simply return to the Favorites/Notes tab in the navigation.

gigantism	H 🖉 📩
gigantism	
ji'gan-tizm, ji-gan'tizm	

To add a note:

- Notes are added to individual content cards by clicking the paperclip icon 🖉 (left of the favorites star icon).
- Enter a title and your note content, and click "Save". The paperclip icon will display as yellow is when notes are saved. The paperclip icon can be clicked again to edit or delete the note.

To access your saved notes, select Favorites/Notes and click on the text "Favorites" in the gray bar. Favorites - Sorted By Name

To delete a note, click on the paperclip icon on the right side of the note. Then select "Delete".

Institutional notes:

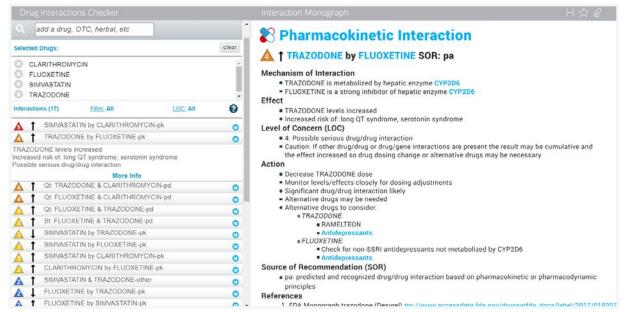
If you are signed in through an institution account, there may be institutional notes available through the PEPID app. You will need a username, password and your institution name to access these notes. Please contact your institution for login credentials.

Table of Contents

Labeled "Contents" in the navigation, Table of Contents is the main breakdown for all the information in your suite. It allows you to easily select a specialty, then view all related topics.

Drug Interactions Checker

PEPID's Drug Interactions Checker is a simple, effective way to screen for potential drug interactions.



Try it!

- Type the first few letters of a drug, herbal, over-the-counter medication or food in the search field. Choices will begin to display automatically.
- Click to select a drug. Each selection will be added to the list below.

Interactions are shown below with colored warnings that are listed in order of decreasing severity ("5" = severe interaction. "1" = low interaction). A circled exclamation point indicates a duplicate therapy, helping you prevent potential duplications in your drug treatment.

Rankings are defined as:

- Duplicate therapy
- 🛕 Never use this combination under any circumstances
- A High likelihood of a serious or life-threatening interaction contraindicated unless benefits outweigh risks and no other alternatives available
- Possible serious or life-threatening interaction monitor closely use alternatives if available

🛕 - Significant interaction possible monitor closely

🚹 - Minor or insignificant interaction

To learn more about an interaction, click the arrows 😒 to the right of the detected interaction. Open the interaction monograph by clicking More Info.

To clear your choices, click on the blue trash can next to your search bar. Your selection list will empty.

Drug Allergy Checker

Similar to the Drug Interactions Checker, the Drug Allergy Checker screens for potential allergic reactions.

Drug-Allergy Checker	
Q search for allergy agent or class	
Selected Classes/Agents:Auto Clear:On	clear
Peanuts	^
	-
Q search for drug to take	
Planning to Take:	clear
PROGESTERONE MICRONIZED	
Allergic Interactions:	
Peanuts (Peanut containing products)	0
Immediate type IgE mediated. Hypersensitivit Use of another Non-Peanut agent indicated. I outweigh risks for this agent, use extreme cat prepared for severe allergic reaction, including threatening anaphylaxis	If benefits ution and be

Try it!

- In the upper search bar enter the first few letters of the known allergy (class or agent) and make a selection from the list that populates below it as you type. Repeat for all known allergies.
- Once you've entered your known allergy history, in the search bar below, enter the drug, food, class, agent or "other" that the patient is planning to take. Potential allergy results will display under the "Interactions" subhead alongside a red hexagon
- To learn more about an interaction, click arrows to the right of the detected interaction.

Medical & Dosing Calculators

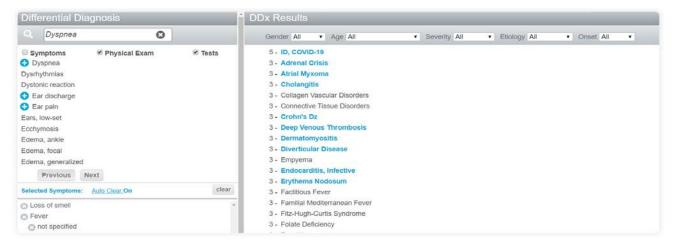
PEPID features more than 400 medical calculators and 3,000 weight-based and IV driprate dosing calculators, all directly linked to their relevant entries.

Try it!

- Select the "Medical Calculators" tab in the navigation.
- To search for a specific calculator, begin typing the first few known letters in the search bar until your desired calculator displays, then select it.
- Fill out the relevant calculator dropdowns and fields, then click the gray buttons below to get the results.

Differential Diagnosis Generator (DDx)

Our Differential Diagnosis Generator, or DDx, "generates" a list of potential diagnoses by a patient's gender, age, symptoms and/or symptom severity.



Try it!

Type a symptom in the search bar below "Differential Diagnosis," then click the symptom to select it. Repeat for all symptoms.

- Should you wish to filter your search, select the checkboxes above the left panel.
- If the selected symptom has any subsymptoms, the subsymptom options will show and be selectable (e.g., if choosing "Weight," the subsymptoms "Gain" and "Loss" will appear).
- Results immediately populate on the right hand side. Select a result with blue text to go directly to the related PEPID content card, or click the + icon to see subsymptoms.
- Diagnoses are ranked by likelihood ("5" = more likely. "1" = less likely). You may filter your search results further by age, etiology, gender, onset and/or severity by using the dropdowns above the possible diagnoses.

Lab Manual

The lab manual provides critical values and normal ranges for common lab tests. It also lists conditions and medications associated with atypical levels of measured factors. The Lab Manual Index displays an alphabetical list of all of PEPID's laboratory monographs.

You can search for individual labs using the primary search bar or by selecting a lab by type from the list.

The Pill Identification Tool

Pill Identification Tool allows you to access possible matches to a pill based on common identifiers. This tool has five fields to help you more accurately narrow your search results. Not all fields need to be populated to find results.

Pill Id	lentifier			Result Matches		Enter the
123 ⊕ @	Imprint: Score: Shape 1: Color 1:	NVT ? All Oval All	*	RVB DV	DIOVAN Shape: OVAL Color: RED Generic: VALSARTAN Score: 1 Size: 10 mm Imprint: NVR DV	numbers or letters from your pill, seperate with a semicolon (;) 9 3 7285
	Color 2: Matches: <u>Auto (</u>	Clear On See Results	*		TEKTURNA Shape: OVAL Color: RED Generic: ALISKIREN HEMIFUMARATE Score: 1 Size: 18 mm Imprint: NVR IU	Example: 9;3;7285 or 7285;9;3 *You can search by partial imprint Example: 9;72 or 3;85

- **Imprint:** Type any imprinted text on the pill into the input field. Even a partial imprint can produce results. If there is a divider or space between the numbers on the pill, separate them with a semicolon (;).
- Score: To search score types select the down-facing arrow and select your score options, or leave it at "all".
 - "1" indicates one section with no score.
 - "2" indicates two sections with a single score.
 - "3" indicates three sections with a split score or two scores in a row.
 - "4" indicates four sections with two intersecting scores or three scores in a row.
- Shape: Select the down-facing arrow and select the closest pill shape from the menu.
- Color 1: Select the down-facing arrow and select the closest primary pill color.
- **Color 2:** If a second color exist on the pill, select the down-facing arrow and select the closest second color from the dropdown.

Once pill characteristics are defined, select the "See Results" button to view possible results. **The maximum number of results that can display is 250.** If a picture isn't available, a graphic representation is provided.



"More" Tools

To access more tools, hover over rightmost "More" button and select one of the following tools:

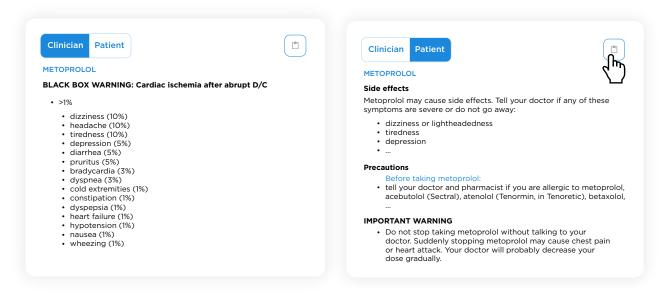
- ICD-10 Lookup
- Adverse Drug Reaction Lookup
- Indications Checker
- IV Compatibility
- Medical Dictionary

Adverse Drug Reaction Lookup

Adverse Drug Reaction Lookup allows providers to search for a specific drug's adverse reactions, side-effects, precautions, and important information. This tool has two types of views, the "Clinician" view and the "Patient" view.

The "Clinician" view provides a quick overview of adverse drug reactions for verbal communication or therapy research. The "Patient" view is meant to provide easy access to the most vital information about drugs for patient discharge papers.

Both views have a "Copy to Clipboard" button that easily copies all content in the current ADR view to your computers clipboard. Use the command "Ctrl + V" on your keyboard to paste the text in any text field.



Try it!

- Search for any drug from the PEPID Drug Database.
- Toggle between the Clinicians and Patient view.
- · Click the clipboard button to copy the information to your clipboard.
- Paste the copied Information to any document or text field.

Indications Checker

The Indications Checker can be used to discover alternative therapies, view labeled indications, common off-label uses, and verify drug-indication compatibility. Drugs, supplements or substances can be searched in various dosage forms or by routes of administration.

Try it!

- Open Indications under the "More" button in the main navigation.
- You can search for indications by drug, therapies by indication, or verify a drug and indication.
- To search for indications, begin by typing a drug, supplements, or substances in the "search for drug" searchbar. Select the drug from the populated list you would like to view indications for.
- To search for therapies by indication, begin by typing an indication in the "search for indication" searchbar.
- When adding both search terms, results will update in the "Results:" section as indicated or not indicated.

Q	search for drug	
Selecte	d Drug:	
Cou	madin	
Q	search for indication	
Selecte	d Indication:	
2 Pulm	nonary embolism	
Results	:	
Compa Couma	tibility for indication Pulmonary embolism and drug	
oouma		

Selected Drugs: Auto Clear, On DEXTROSE AMPHOTERICIN B Compatibility Additive: Additive: Special Data Available Syringe: Special Data Available Special Comments: DEXTROSE: DEXTROSE: Addinister separately, never mix w/other drugs	
DEXTROSE AMPHOTERICIN B Compatibility Additive: Special Data Available Syringe: Special Data Available Y-Site: Special Data Available Special Comments: DEXTROSE: Administer separately, never mix w/other drugs	
AMPHOTERICIN B Compatibility Additive: Special Data Available Syringe: Special Data Available Y-Site: Special Data Available Special Comments: DEXTROSE: Administer separately, never mix w/other drugs	clear
Compatibility Additive: Special Data Available Syringe: Special Data Available Y-Site: Special Data Available Special Comments: DEXTROSE: Administer separately, never mix w/other drugs	
Additive: Special Data Available Syringe: Special Data Available Y-Site: Special Data Available Special Comments: DEXTROSE: Administer separately, never mix w/other drugs	
Additive: Special Data Available Syringe: Special Data Available Y-Site: Special Data Available Special Comments: DEXTROSE: Administer separately, never mix w/other drugs	
Syringe: Special Data Available Y-Site: Special Data Available Special Comments: DEXTROSE: Administer separately, never mix w/other drugs	
Y-Site: Special Data Available Special Comments: DEXTROSE: Administer separately, never mix w/other drugs	
Special Comments: DEXTROSE: Administer separately, never mix w/other drugs	
DEXTROSE: Administer separately, never mix w/other drugs	
Solution Compatibility	
AMPHOTERICIN B	
Compatible	
Dextrose 5, 10, or 20% in water	
Dextrose 5% in water Dextrose 5% in water	
Dextrose 5% In water	
Incompatible	
Amino acids 4.25%, dextrose 25% Dextrose 5% in Ringer's injection, lactated	
Dextrose 5% in Kinger's injection, lactated Dextrose 5% in sodium chloride 0.9%	
Fat emulsion 10 and 20%, IV	
Fat emulsion 20%, IV	
Ringer's injection, lactated Sodium chloride 0.9%	

IV Compatibility Tool

The IV Compatibility Tool provides IV compatibility information for drug-solution and drug-drug solution combinations.

Try it!

- Type the first few letters of a drug in the search toolbar, and select your drug from the choices that begin to display. Do the same for your second paired drug.
- Additive, syringe and Y-site compatibility results, and any comments, will display below your selections.

This concludes our tutorial. If further assistance is needed, please contact PEPID Support at support@pepid.com or 888.321.7828 x 206.